IHS Economics Series
Working Paper 151

March 2004

Partner Selection in Public Goods Experiments

Giorgio Coricelli Dietmar Fehr Gerlinde Fellner







Impressum

Author(s):

Giorgio Coricelli, Dietmar Fehr, Gerlinde Fellner

Title:

Partner Selection in Public Goods Experiments

ISSN: Unspecified

2004 Institut für Höhere Studien - Institute for Advanced Studies (IHS)

Josefstädter Straße 39, A-1080 Wien

E-Mail: office@ihs.ac.at Web: www.ihs.ac.at

All IHS Working Papers are available online:

http://irihs.ihs.ac.at/view/ihs series/

This paper is available for download without charge at:

https://irihs.ihs.ac.at/id/eprint/1550/

Partner Selection in Public Goods Experiments

Giorgio Coricelli, Dietmar Fehr, Gerlinde Fellner

Reihe Ökonomie Economics Series

Partner Selection in Public Goods Experiments

Giorgio Coricelli, Dietmar Fehr, Gerlinde Fellner

March 2004

Contact:

Giorgio Coricelli
Department of Economics
University of Siena
Piazza S. Francesco 7
53100 Siena, Italy

\$\mathbb{*}\text{ +39/0577/235058}

fax: +39/0577/232661 email: gcoricelli@unisi.it

Dietmar Fehr
Department of Economics and Finance
Institute for Advanced Studies
Stumpergasse 56
1060 Vienna, Austria
2: +43/1/599 91-182
fax: +43/1/599 91-555

fax: +43/1/599 91-555 email: fehr@ihs.ac.at

Gerlinde Fellner
Max Planck Institute for Research into Economic Systems
Strategic Interaction Group
Kahlaische Str. 10
07745 Jena, Germany

***** +49/3641/686 643 fax: +49/3641/686 623

email: fellner@mpiew-jena.mpg.de

Founded in 1963 by two prominent Austrians living in exile – the sociologist Paul F. Lazarsfeld and the economist Oskar Morgenstern – with the financial support from the Ford Foundation, the Austrian Federal Ministry of Education and the City of Vienna, the Institute for Advanced Studies (IHS) is the first institution for postgraduate education and research in economics and the social sciences in Austria. The **Economics Series** presents research done at the Department of Economics and Finance and aims to share "work in progress" in a timely way before formal publication. As usual, authors bear full responsibility for the content of their contributions.

Das Institut für Höhere Studien (IHS) wurde im Jahr 1963 von zwei prominenten Exilösterreichern – dem Soziologen Paul F. Lazarsfeld und dem Ökonomen Oskar Morgenstern – mit Hilfe der Ford-Stiftung, des Österreichischen Bundesministeriums für Unterricht und der Stadt Wien gegründet und ist somit die erste nachuniversitäre Lehr- und Forschungsstätte für die Sozial- und Wirtschaftswissenschaften in Österreich. Die **Reihe Ökonomie** bietet Einblick in die Forschungsarbeit der Abteilung für Ökonomie und Finanzwirtschaft und verfolgt das Ziel, abteilungsinterne Diskussionsbeiträge einer breiteren fachinternen Öffentlichkeit zugänglich zu machen. Die inhaltliche Verantwortung für die veröffentlichten Beiträge liegt bei den Autoren und Autorinnen.

Abstract

This paper studies the effect of introducing costly partner selection for the voluntary contribution to a public good. Subjects participate in six sequences of five rounds of a two-person public good game in partner design. At the end of each sequence, subjects can select a new partner out of six group members. Unidirectional and bidirectional partner selection mechanisms are introduced and compared to controls with random partner rematching. Results demonstrate significantly higher cooperation in correspondence to unidirectional partner selection than to bidirectional selection and random rematching. Average monetary effort for being able to choose a partner is substantially high and remains stable.

Keywords

Public goods, partner selection, experimental economics

JEL Classifications

C91, D62, H41

Comments We gratefully acknowledge financial support of the University of Vienna and thank Guido Biele, Rachel Croson, Werner Güth, Anna Gunnthorsdottir, Claudia Keser, Georg Kirchsteiger, Rosemarie Nagel, Axel Ockenfels, Louis Putterman, Arno Riedl, Jörg Rieskamp, Masanori Takezawa, Aljaž Ule, Marie-Claire Villeval, Roumen Vragov, and Anthony Ziegelmeyer as well as two anonymous referees for valuable comments. We are indebted to Bettina Bartels for research assistance.

Contents

1	Intro	oduction	1
2	Rela	ited literature	2
3	Expe	erimental design and procedure	4
	3.1	The two-person public good game	4
	3.2	Endogenous partner selection treatments	5
	3.2.1	Unidirectional partner selection	5
	3.2.2	Bidirectional partner selection	6
	3.3	Random partner rematching treatment	7
	3.4	Random partner rematching treatment without history	7
	3.5	Experimental procedure	7
4	Resi	ults	8
	4.1	Contribution behavior	8
	4.2	Monetary effort for partner selection	13
	4.3	Behavior at the individual level	16
5	Disc	cussion	22
Ref	erence	es	25
Apr	27		

1 Introduction

Mounting evidence on reciprocal behavior in various social interactions (Andreoni 1988, Fehr and Gächter 2000, Isaac and Walker 1988) suggests that the usually observed decline of contributions in public goods experiments is mainly due to the influence of low contributors and reciprocal reaction of cooperators. In repeated public goods experiments subjects usually start contributing a large proportion of their endowment and then drastically reduce their contribution during the subsequent interactions. When starting over with a new sequence of repeated public good games, average contributions typically rise again substantially before they decrease, which is commonly referred to as the restart effect. These phenomena are robust against variations of the game, e.g., group size, marginal per-capita return, or partner and stranger design (e.g., Andreoni 1988, Andreoni and Croson forthcoming, Croson 1996, Ledyard 1995), and indicate that the decline in contributions is not due to learning the incentive structure of the game, but to reciprocity; meaning that "in response to friendly actions, people are frequently much nicer and much more cooperative than predicted by the self-interest model; conversely, in response to hostile actions they are frequently much more nasty and even brutal" (cf. Fehr and Gächter 2000, p. 159).

In order to address this conjecture, Gunnthorsdottir et al. (2001) sorted participants in a public good experiment according to their initial contribution into high, middle and low contributors. Highly cooperative individuals who interacted repeatedly with similar types sustained high cooperation during the course of the experiment with only little decline, whereas subjects in the less cooperative group continued to free-ride. This evidence impressively confirms the hypothesis that heterogeneity of individuals and reciprocity are the major driving forces of poor efficiency in privately providing public goods and give raise to the idea that specific regrouping might improve the sustainment of cooperation.

The fact that in daily life people are often able to choose their interaction partners can be considered as an endogenous regrouping device, which is also an effective way to escape exploitation. Indeed, people frequently change or quit relationships with individuals who are not fulfilling the expected cooperative standards and look out for better opportunities, even if it involves substantial costs. Economic examples are various; producers, for instance, break-off established relationships and switch to different suppliers, managers lay off and recruit employees for work teams, families migrate to "better" districts or neighborhoods, and even sports teams spend huge

amounts on purchasing their future team members.

Main object of the present study is to investigate if endogenous regrouping involving self-determined cost is effective in raising the voluntary contribution to a public good. We provide subjects with the opportunity to select their future interaction partner in a two-person public good game and employ two plausible selection mechanisms, unidirectional and bidirectional. Cooperative behavior in these two treatments of partner selection is compared to control treatments with random rematching. Evidence indicates an increase in cooperation particularly with unidirectional partner selection compared to the control treatments. Despite theoretical predictions, the monetary effort for choosing a partner is substantial highlighting the importance of deliberately establishing and quitting particular relationships.

The remainder of the paper is organized as follows. Section 2 reviews related literature, especially experimental studies on endogenous regrouping in social dilemma situations and summarizes again our research agenda. Section 3 proceeds with illustrating the design and procedure of our experiment and section 4 reports the findings. Finally, section 5 concludes the paper with a brief discussion.

2 Related literature

In the economic literature, Tiebout (1956) was the first to propose local governments and the "freedom to move/choose" to overcome the conclusion of Musgrave (1939) and Samuelson (1954) that no market solution for public good provision at the central level can be found. Migration thus can solve the problem of efficient public¹ provision of collective goods. In particular, the larger the number of communities the higher the opportunity of heterogeneous agents to find the community that best fulfills their preferences, which pertain to both economic and non-economic variables, like the desire to associate with "nice people" (cf. Tiebout 1956, p. 418). In the context of a public good game, nice people are those who increase the group benefit by prosocial behavior (Fehr and Gächter 2000).

Ehrhart and Keser (1999) tried to reproduce an experimental environment that corresponds to the world depicted by Tiebout (1956). Subjects were free to move to or create a new community (group) at a small fixed cost, based on the information about average group contributions and the history of per capita returns from the public good in each group. Although the standard Nash-solution of the game is

¹ While Tiebout's model is concerned with the public provision of public goods, Glomm and Lagunoff (1998), for instance, propose an extension of the model to private provision of public goods.

to contribute nothing and never incur the cost of switching or creating a group, results of this experiment demonstrate significantly higher average contributions compared to standard public good experiments and frequent migration across groups. Especially, cooperators tried to escape free riders who in turn attempted to "chase" the former. Although the findings seem convincing, economic incentives to contribute to the public good repeatedly change along with group size: While the individual return from the contribution to the public good decreases in group size, the social benefit increases. These opposing dynamics render it difficult to disentangle the effects of the change in group size and the freedom to move.

By using the standard voluntary contribution mechanism in a public good experiment with group sizes of four Page et al. (2002) investigated endogenous regrouping. Based on the information about past average contributions of their fellows, subjects were asked to rank others expressing their desire to be matched together, whereby a small fixed amount was charged for each rank. According to an algorithm calculating mutual rank assignments, subjects were assigned to new groups of four. Average contributions in the regrouping condition were significantly higher than in the baseline, and the vast majority of subjects chose to rank at least once in the experiment. In the baseline treatment, however, subjects repeatedly interacted in the same group throughout the experiment, thus lacking potential restart effects, which might already trigger the results in favor of higher efficiency with endogenous regrouping.

Hauk and Nagel (2001) experimentally studied a finitely repeated prisoners' dilemma game with two different partner selection mechanisms. Subjects could choose to take an outside option, which gave them a payoff higher than the one received when being exploited, or to enter the game, where they had to play with a partner who had been unilaterally or mutually selected. In the unilateral treatment the decision of one of the two potential partners to enter was enough to play the game, whereas in the mutual treatment both had to agree. Results of this experiment suggest that unilateral partner selection is more effective in lowering defection and increasing the proportion of unconditional cooperators in comparison to mutual selection.

The importance of investigating the freedom to choose interaction partners in social dilemma situations has been endorsed previously (e.g., Hayashi and Yamagishi 1998). However, little attention has yet been paid to the question whether cooperative behavior is sensitive to the institutional design of choosing the interaction partner. Furthermore, to the best of our knowledge, until now no attempt has been made to elicit subjective valuation of being able to choose the interaction partner. Both issues are addressed in our study.

3 Experimental design and procedure

Aside from concentrating on the two main topics above, the experimental design attempts to cover two methodological concerns: First, in contrast to Page et al. (2002), our control treatments comprise random rematching of subjects with the same frequency as partner selection in the experimental treatments, thereby testing whether mere restart effects already account for the possible efficiency increase found in their study. Second, providing the opportunity to select an interaction partner requires publicizing the past behavior of participants. The prospect of having such information announced may by itself trigger more cooperative behavior. Thus, in order to disentangle this reputation effect from the efficacy of partner selection, we additionally consider a control treatment without revealing past behavior.

In general, our experiment comprises six sequences of a five-period public good game, in which subjects interact repeatedly with the same partner. At the end of each sequence new pairs are formed within a constant group of six subjects. Subjects are identifiable by a unique code (ID) from "A" to "F" that is once randomly assigned to group members for the whole experiment. Rematching of subjects into pairs is done either randomly (two control treatments) or endogenously (two experimental treatments). In the first experimental treatment endogenous rematching is based on a unidirectional selection mechanism (unidirectional), whereas in the second treatment it resembles a mechanism based on two-sided selection (bidirectional). In the two control treatments (random partner rematching and random partner rematching without history) partners are randomly determined at the beginning of each sequence. In each treatment subjects are aware of participating in a finitely repeated public good experiment with the same partner during one sequence but possibly another partner out of the group of six in other sequences. The particular partner rematching mechanism is explained in detail before the experiment starts.

3.1 The two-person public good game

In each round subjects receive an endowment of 25 experimental currency units (ECU).² Each subject can contribute part or all of her endowment to a public good

² The exchange rates to € is 100:1, i.e. 100 ECU correspond to € 1.

receiving a constant marginal return of 0.8 from each ECU invested. The decision about the contribution to the public good is made simultaneously. At the end of each round subjects receive feedback about the total amount contributed to the public good by both partners, and their payoff in this round. The individual payoff π_i is:

$$\pi_i^t = (y_i^t - g_i^t) + a \sum_{i=1}^n g_i^t \text{ with } n = 2, a = 0.8$$
 (1)

whereby y_i^t is the endowment in each round, g_i^t is the amount contributed to the public good by subject i and $\sum_i^n g_i^t$ is the sum of contributions of the two partners. Following the backward induction rationale, zero contribution is the only strategy that survives repeated elimination of dominated strategies in this finite game, whereas the socially efficient outcome is achieved when both partners contribute their entire endowment. While the parameters of the public good games are constant for all treatments (see the instructions in the Appendix A.1), partner rematching mechanisms and information provided at the end of each sequence vary between treatments.

3.2 Endogenous partner selection treatments

For both endogenous partner selection treatments subjects receive a fixed amount of 100 ECU that can be used for partner selection. Each ECU that is not invested in partner selection is added to the payoff. Applying again the backward induction rationale, a contribution of zero and hence no investment in the partner selection mechanism is the only strategy that survives repeated elimination of dominated strategies. However, by employing partner selection we want to explore individuals' evaluation of the opportunity to choose a partner instead of being randomly paired.

3.2.1 Unidirectional partner selection

In the treatment with unidirectional partner selection subjects can use their endowment of 100 ECU for bidding in a two-stage second-price auction for the right to choose their preferred partner (see Appendix A.4).

At the end of a sequence of public good games, i.e. after five rounds, subjects receive information about each group member's past contributions to the public good and the matching of the respective pairs. Then, subjects are asked to submit a ranking of the other five group members according to their preference of being

paired. Afterwards, they can bid any amount between 0 and 100 ECU on the right to choose their partner for the next sequence of public good games.

The winner, who bids the highest amount, pays a price corresponding to the second highest bid and is entitled to choose any of the other five group members. Once the first pair is determined, a second stage with the same auction mechanism as the first one follows, including only the four remaining group members. Their identification codes and matching is again displayed together with the past contributions. The winner of the second auction, who pays the second highest bid, chooses then one of the three available subjects as partner and the last pair is thus residually determined.

Bids that do not win are not deducted from subjects' final earnings. In case of ties in the winning bid, the winner is randomly chosen among those involved, whereas in case of no positive bid the partner rematching is done randomly, which is eventually announced to the subjects. Before starting the next sequence, the ID of the new partner is displayed on screen.

3.2.2 Bidirectional partner selection

Like in the unidirectional treatment, information on past contributions and the matching of group members is publicized after each sequence. Then, subjects are asked to allocate their endowment according to their willingness to find a new partner (see Appendix A.5). Subjects can either keep the whole amount of 100 ECU adding to their payoff or can allocate positive amounts to one or more of the group members. Assigned amounts are only deducted from the endowment but not added to any person's payoff.

Once everyone has decided on allocating amounts the computer rematches subjects into pairs according to the maximizing auctioneer's revenue principle using the following algorithm: For each possible combination of pairs within the group of six, mutual assignments of points are calculated and summed up. Subsequently, the specific combination of pairs that maximizes the sum of mutual assignments is selected for implementation. Mutual agreement is granted when two subjects allocate the entire available amount to each other; as in this case they will end up together for sure.³ Assigning positive amounts to more than one group member enables subjects to express their preference in case of indifference between participants or to state their ranking of group members.

³ For that reason, it is necessary to provide a fixed amount of extra endowment to everyone.

If nobody allocates a positive amount or if everyone allocates the same amount to everyone else random matching is announced and employed. Before entering the next sequence, subjects learn the ID of their new partner.

3.3 Random partner rematching treatment

In the first control treatment participants are randomly rematched into pairs (see Appendix A.2). However, the information about group members received at the end of each sequence is the same as in the two experimental treatments, i.e. past contributions of each group member as well as matching of group members. The timing of this information screen is self-paced; subjects can decide when to exit the screen pressing a button. Once all group members have exited the information screen 180 seconds pass before the next sequence starts. This period of time, called cooling off period, has been introduced in order to induce a similar time interval between each sequence of the experiment as in the treatments with partner selection. Before entering the new sequence, the ID of the new partner is displayed.

3.4 Random partner rematching treatment without history

The second control treatment is identical to the first one with one major exception: At the end of each sequence, information on past contributions of group members is not provided (see Appendix A.3), still the matching of subjects is revealed. Previous experimental evidence on the augmenting effect of providing information about individual contributions on cooperation are ambiguous (see, e.g., Sell and Wilson 1991, Weimann 1994). In this treatment, however, general reputation effects by disclosing contribution histories of group members cannot affect behavior. By comparing the two control treatments, we are able to tell if these general reputation effects are already a major source of increasing cooperation and – in case of no difference in the results between the random partner rematching treatment and the experimental treatments – might even be more important than introducing partner selection. However, albeit foreclosing results, this speculation cannot be confirmed.

3.5 Experimental procedure

In total, 144 students from various disciplines at Jena University volunteered to participate, the 59 males and 85 females aging from 18 to 50 (M = 23.35, SD = 3.71). Subjects were invited to take part in a decision experiment via a mailing list or personal recruitment at the campus. The experiment was computerized using z-tree

(Fischbacher 1999) in the experimental laboratory of the Max Planck Institute for Research into Economic Systems and took 6 sessions with 24 subjects each. Each session lasted for about 70 minutes, and average earnings amounted to \in 14.9 (SD = 2.3) including a show-up fee of \in 2.50.

Figure 1 displays the sequence of events in the experiment. After reading the instructions and answering control questions, which were checked privately by the experimenters, subjects in all treatments started with the first sequence of five rounds public good games in randomly matched pairs. Afterwards, the respective rematching procedure (random or endogenous) was applied, subsequent to receiving information on the matching of pairs (in all treatments) and either learning the contribution history of group members (random rematching, unidirectional selection, bidirectional selection) or not (random rematching without history). At the beginning of the next sequence of public good games, subjects had to confirm to have read the identification code of their new partner on screen. The procedure of partner rematching was repeated five times, concluding with a final sequence of public good games. After completing a short socioeconomic questionnaire, subjects were paid privately.

4 Results

This section starts with some descriptive results and subsequently tests for differences between endogenous and random partner rematching on the aggregate, with respect to increases in cooperation due to endogenous rematching mechanisms as well as qualitative differences in contribution behavior. Finally, evidence on the monetary effort for partner selection as well as on patterns of individual behavior is presented.

4.1 Contribution behavior

Comparison of partner selection and random partner rematching

Figure 2 displays the average contribution over time to the public good for both experimental treatments (unidirectional and bidirectional) and the two control treatments (random rematching and random rematching without history). A Kruskal-Wallis test rejects the hypothesis of equivalence between the mean contributions over time for the four treatments ($\chi^2_{df=3} = 35.58, p < .01$).

Figure 1: Sequence of events in the experiment

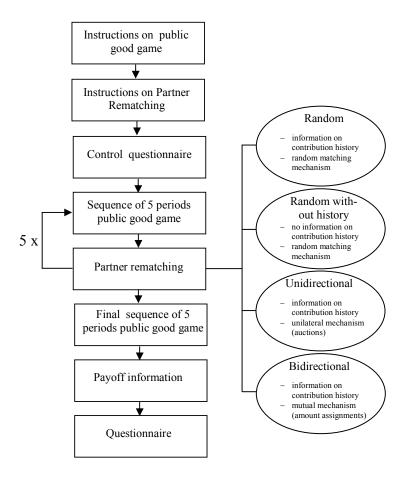
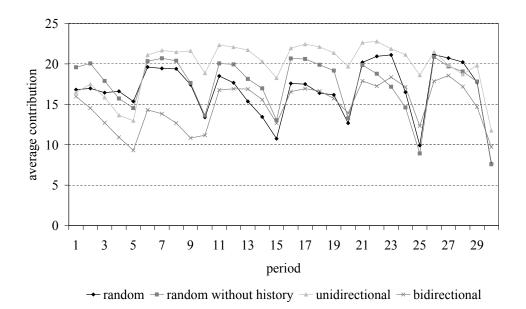


Figure 2: Average contribution to the public good over time



Comparing the two control treatments we cannot reject the hypothesis of equivalence of sample means⁴ ($M_R = 16.79, SD_R = 4.27, M_{RwH} = 17.55, SD_{RwH} = 3.23$, robust rank order test: $\dot{U}_{m=n=6} = 0.22, p > .10^5$). Furthermore, Figure 2 reveals no substantial difference between the two patterns of contributions at any time during the experiment, indicating that the reputational effect of publicizing contribution histories only plays a minor role.

RESULT 1 Voluntary contribution to the public good is not affected by revealing individual contribution histories.

To answer the question whether the freedom to choose a partner significantly increases inclination to contribute to a public good, we start by testing the differences between the endogenous selection treatments and the random partner rematching treatment.⁶

Taking into account average contributions throughout all six sequences of public good games, we cannot reject the null hypothesis of equivalence between random partner rematching and unidirectional partner selection (robust rank order test: $\dot{U}_{m=n=6} = 1.59, .05) and bidirectional partner selection, respectively (<math>\dot{U}_{m=n=6} = 0.76, p > .10$). However, Figure 2 indicates higher cooperation in the unidirectional than in the random partner rematching treatment only in sequence two to five. It might well be that in the first sequence, where pairs are randomly formed and in the very last one, where the game has almost ended, the opportunity of partner selection plays a minor role. Indeed, considering only the sequences 2 to 5, the results are highly in favor of augmented cooperation with unidirectional partner selection ($M_R = 16.70, SD_R = 4.78, M_{UD} = 21.20, SD_{UD} = 2.68$, robust rank order test: $\dot{U}_{m=n=6} = 2.62, p < .025$).

Still, if unidirectional partner selection is indeed a successful instrument to foster cooperation, one should expect higher average contributions of the two pairs that were voluntarily formed as opposed to the remaining pair that was residually

⁴ For all subsequent tests, we consider six independent observations, one for each group of six participants, for each treatment.

⁵ Critical values for the robust rank order test are obtained from Siegel and Castellan (2000) and are only available for p-values of 0.10, 0.05, 0.025 and 0.01.

⁶ We compare behavior to the random partner rematching treatment, since it equals the endogenous selection treatments, except for random determination of partners. As we cannot reject the hypothesis of equivalence of the two control treatments, we do not expect differing results when comparing the endogenous regrouping mechanisms with the random partner rematching without history. This intuition is confirmed by applying all tests as well to the treatment random partner rematching without history.

Table 1: Average contributions of pairs in the unidirectional treatment

Sequence	Pair 1	Pair 2	Pair 3
1	14.9	14.9	16.0
	Endogen	ously formed	Residual
2	23.7	20.6	18.5
3	20.3	23.3	19.2
4	22.6	21.9	20.0
5	24.5	23.1	16.6
6	22.2	21.9	10.9
Total average	22.7	22.2	17.0

determined. Table 1 provides an overview of average contributions of each pair in total and for each sequence, separately. In sequence one, where group members are randomly matched into pairs, contributions are roughly equal among pairs. Throughout sequences, the difference in contributions between the endogenously formed pairs and the remaining pair turns out significant (Friedman Test, $\chi^2_{df=2}=11.92, p<.01$), supporting the effectiveness of unidirectional partner selection in increasing cooperation.⁷

Result 2 Unidirectional partner selection considerably improves cooperation compared to random partner rematching.

In addition to quantitative data analysis, it is important to consider qualitative effects, especially the time trend of behavior. The usual pattern of decreasing contributions is also evident in our experiment. Figure 3 plots decay indices, calculated for each treatment by the ratio of the difference between the contribution in the first and the last round to the contribution in the first round, which illustrates the percentage decrease of contributions throughout each sequence. After the second sequence, contributions in the endogenous partner matching treatments decrease less dramatically ($M_E = 0.25, SD_E = 0.13$) than in the two controls ($M_R = 0.40, SD_R = 0.16$) with random rematching (robust rank order test: $\dot{U}_{m=n=12} = 3.28, p < .025$). This evidence implies the presence of a structural difference induced by the endogenous selection procedures: cooperation in both partner selection treatments is more sta-

⁷ While cooperation is higher in the endogenously selected pairs, this difference is not reflected in higher efficiency measured by relative earnings, i.e. actual earnings compared to the maximum welfare level. Comparing efficiency per sequence of the endogenously selected pairs with the residual pair in the unidirectional treatment does not reveal significant differences, and neither does comparing efficiency between the two pairs with the highest mutual assignments and the pair with the least mutual assignments in the bidirectional partner selection treatment.

0.7

0.6

0.5

0.7

0.6

0.7

0.8

0.9

0.9

0.9

0.9

sequence 1 sequence 2 sequence 3 sequence 4 sequence 5 sequence 6

random - random without history - unidirectional - bidirectional

Figure 3: Decay index in each sequence by treatment

ble than in the control treatments. Figure 3 also illustrates the "end game effect", indicating the dramatic reduction of contributions to the public good in the last sequence of all treatments.

Result 3 Cooperation in the treatments with partner selection is more stable over time than in the treatments with random partner rematching.

Comparison of partner selection mechanisms

In order to investigate whether cooperation is sensitive to the specific partner selection mechanism, we compare behavior in the unidirectional and bidirectional treatment and find significantly higher average contributions (robust rank order test: $\dot{U}_{m=n=6}=3.07, p<.025$) in the unidirectional selection treatment ($M_{BD}=14.86, SD_{BD}=19.73, SD_{UD}=2.23$) than in the bidirectional selection treatment ($M_{BD}=14.86, SD_{BD}=4.01$). Overall, the average contribution to the public good in the unidirectional treatment corresponds to 79%, whereas in the bidirectional treatment it amounts to 59% of the endowment. As Figure 2 illustrates, contributions are significantly lower in the bidirectional treatment throughout rounds.

RESULT 4 The efficacy of partner selection in improving cooperation is sensitive to the mechanism employed. Voluntary contributions are higher when partners are

unidirectionally rather than bidirectionally selected.

While at least unidirectional partner selection fosters cooperation, overall efficiency, i.e. the level of feasible welfare that is actually reached, is another important indicator. We measure efficiency by the relation of individuals' earnings to the maximum possible amount that can be earned by full cooperation of both partners.⁸ Average efficiency per sequence is highest in the unidirectional treatment (92%), closely followed by the random selection treatment (88%), and lowest in the bidirectional treatment (75%). Pairwise robust rank-order tests of the efficiency levels aggregated over six matching groups reveal a significant difference of efficiency levels only between the random selection and the bidirectional selection treatment $(\dot{U}_{m=n=6}=5.26, p<.01)$, as well as the unidirectional and the bidirectional treatment ($\dot{U}_{m=n=6} = 10.46, p < .01$). Although unidirectional partner selection enhances cooperation compared to random selection, the relation cannot be confirmed when efficiency is considered: Expenditures for partner selection seem to deplete the welfare effect from high cooperation. Cooperation on a lower, although stable level, and high monetary effort for partner selection is responsible for low efficiency levels in the bidirectional selection treatment.

RESULT 5 While unidirectional partner selection does not increase overall efficiency, bidirectional partner selection yields lower efficiency than random and unidirectional selection.

4.2 Monetary effort for partner selection

Descriptive evidence

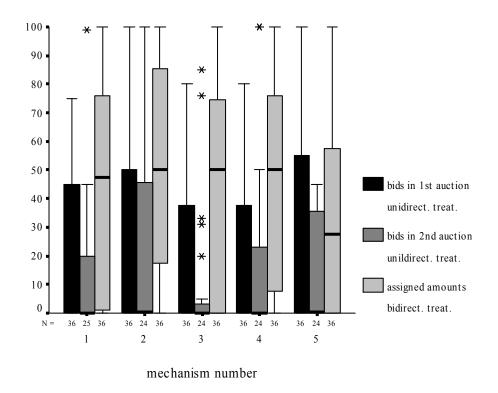
The boxplots of Figure 4 give a first impression of the distribution of bids in the first and second auction for each unidirectional mechanism and of amounts assigned for each bidirectional mechanism. Monetary effort for partner selection is dispersed over the entire possible range from 0 to 100 and skewed to the ends of the interval, implying that medians and quartile distances¹⁰ are rather suitable measures of describing data.

⁸ To be able to compare the endogenous selection treatments with random partner rematching, the additional endowment of 100 ECU that is received for each mechanism is taken into account when calculating the maximum welfare for the unidirectional and the bidirectional treatment.

⁹ The first sequence in which subjects are randomly matched in any treatment is discarded for this analysis.

¹⁰ Quartile distances are calculated as the difference of the third and second quartile.

Figure 4: Boxplots of first and second bids in the unidirectional and amounts assigned in the bidirectional treatment over time



Note: * symbolizes data outliers.

Table 2 displays the 95%—confidence intervals around the median for the average bids in the first and second auctions of the unidirectional treatment and for the amount assignments in the bidirectional treatment. If 0 is not within the lower boundary of the interval we can infer that average bids are significantly greater than zero and thus reflect substantial monetary effort for influencing pair constitution.

In the unidirectional treatment, the median first bid amounts to 17.5 (QD=37.6) and the median second bid to 10 (QD=23.1). Table 2 leads to the conclusion that bids in the unidirectional treatment are on average significantly higher than zero, providing counterevidence to the theoretical Nash-prediction of zero bidding. Regarding time patterns, a Friedman test reveals that neither first ($\chi^2_{df=4}=2.89, p=.58$) nor second bids ($\chi^2_{df=4}=0.81, p=.94$) decline significantly over the auction rounds. However, bids in the second auction are noticeably lower than in the first auction.

¹¹ Even with pairwise comparisons (Wilcoxon signed rank tests) of average bids throughout auctions no difference can be found.

Table 2: Confidence intervals for the average monetary effort for partner selection in the unidirectional and bidirectional treatment

Treatment		Median	$Q_{0.25}$	$Q_{0.75}$	95% confidence interval
Unidirectional	1^{st} Auction	17.5	1.3	38.9	[10;31]
	2^{nd} Auction	10	0.4	23.5	[1;51]
Bidirectional		49	16.5	65.6	[30;60]

The fraction of zero bids in the first and second auction (on average, 13.9% and 21.2%, respectively) is opposed to a considerable fraction of bids equal or higher than 50 (19.6% and 14%, respectively). In total, five subjects out of 36 never bid a positive amount in any auction. Random matching within one's group due to equal bids occurred one time in the first auctions and three times in the second auctions.

Result 6 Subjects' bids for choosing a partner in the unidirectional treatment are on average significantly greater than zero.

Comparing actual partner selection by auction winners with the rankings of group members, the overwhelming majority of subjects (45 out of 55) acted consistent with respect to the preferences they submit earlier, i.e. they chose the highest ranked group member that was still available.

In the bidirectional partner selection treatment the median total amount assigned was 49 (QD=49.1), which is significantly positive according to a 95% confidence interval. Subjects spend considerable amounts of money to avoid random rematching, which is - similar to the unidirectional treatment - contradictory to the standard Nash-prediction. Only three of the 36 subjects were never willing to assign amounts to preferred partners, whereas 17 subjects spent on average more than half of their endowment. Over time, average amount assignments remain fairly constant (Friedman-Test, $\chi^2_{df=4}=5.15$, p=.27). On total average, 25% did not assign amounts to any group member, 41.1% of the subjects stated one group member as preferred partner, 7.2%, 6.1% and 5.6% of subjects seized the opportunity to assign amounts to two, three and four group members, respectively, and 11.1% assigned amounts to each group member, thereby providing a full ranking.

By relating the bids in the first auctions of the unidirectional treatment to the amounts assigned for endogenous rematching in the bidirectional treatment, it becomes evident that subjective eagerness to shape the future partnership is significantly higher in the latter one (robust rank order test: $\dot{U}_{m=n=6} = 3.03, p < .025$).

RESULT 7 Individuals in the bidirectional selection treatment exhibit higher monetary effort for shaping the future partnership than individuals in the unidirectional treatment.

To understand potential benefits from selecting a partner rather than being randomly assigned, one has to consider the expected excess gains from two-sided cooperation over two-sided defection.¹² In the former case, subjects earn 200 ECU per sequence, in the latter case the expected income amounts to 125 ECU, i.e. the endowment accumulated over the five periods. Assuming merely payoff-maximization, therefore, the difference of 75 ECU is a sensible measure of potential gains by actively engaging in partner selection. Even when deviating from the strict rationale of dominant strategies, expenditures should not exceed 75 ECU. Remarkably, 10.6% of bids in the first auctions, 10.3% of bids in the second auctions in the unidirectional treatment and 25% of point assignments in the bidirectional treatment exceed this value.

4.3 Behavior at the individual level

Reciprocal behavior

To investigate whether subjects base their contributions on past behavior of their interaction partner a Panel Tobit regression with past own and partner's contribution to the lag one and their interaction as explanatory variables, and subjects' individual contributions as dependent variable is run. Table 3 shows that reciprocal behavior is present in at least three of the four treatments as the coefficient for lagged partner contribution is significant for the random partner rematching treatment and the uni-directional and bidirectional partner selection treatments. Thus, participants adjust their own contribution positively to the experienced contribution of their partner in the previous round; they increase their contribution if their partner contribution was high and decrease it when it was low. Additionally, we find that the own contribution in the past round as well as its interaction with past partner contribution is crucial for current behavior.

¹² The worst case, i.e. a cooperator being repeatedly exploited by a full free-rider, is not reasonable to consider, since this situation can easily be avoided by investing the whole endowment in the private account.

Table 3: Tobit regression on contributions

Dependent variable: individual contribution								
Method: Panel Tobit regression $g_i^t \in [0; 25]$ with individual random effects								
Variable	Random	Random	Unidirectional	Bidirectional				
		without history						
Constant	1.91 (0.850)*	5.31 (1.14)**	2.84 (1.01)**	2.79 (0.72)**				
Lagged partner contribution g_j^{t-1}	0.26 (0.06)**	0.07 (0.07)	0.28 (0.06)**	0.22 (0.05)**				
Lagged own contribution g_i^{t-1}	0.32 (0.06)**	0.07 (0.07)**	$0.32 \ (0.06)^{\star\star}$	0.30 (0.05)**				
	0.01 (0.003)**	0.02 (0.003)	0.01 (0.003)**	0.01 (0.002)**				
Log likelihood	-2848.52	-2826.7	-2690.97	-2742.39				
Wald $chi^2(3)$	708.69	531.27	741.88	760.18				
$p > \chi^2$	< 0.0001	< 0.0001	< 0.0001	< 0.0001				

Note: * denotes significance at the 5% level, and ** denotes significance at the 1% level.

Standard errors in parantheses.

RESULT 8 Reciprocal behavior is prominent especially in the random partner rematching and the two endogenous partner selection mechanisms.

Patterns of individual behavior for all treatments

Considering individual contributions to the public good, 1080 data points for each treatment (contributions of 36 participants in 30 periods) are available. Based on this large number of observations, roughly three clusters of behavior can be identified: free-riding, characterized by a contribution in the range of 0 to 9, 13 cooperation, defined by investing the whole endowment of 25 to the public good and the remaining category in the middle range, that subsumes contributions from 10 to 24. Table 4 summarizes relative frequencies of these behavioral categories overall in the experiment, but separately for the four treatments. According to a χ^2 -test on absolute frequencies one can reject the hypothesis of equal distribution of behavioral categories among the four treatments ($\chi^2_{df=6} = 129.13, p < .01$).

Especially in the unidirectional treatment a high fraction of cooperative behavior is observed which supports the evidence that unidirectional partner selection im-

¹³ Since observations of free-riders in the strict sense, i.e. contributions of only zero; are barely found in the two endogenous partner selection treatments, we extend the strict definition of free-riding behavior to an interval of an average contribution below 10 ECU.

Table 4: Categories of individual behavior in the four treatments

Treatment	Free riding	Cooperation	Middle range
	$(0 \le g_i < 10)$	$(g_i = 25)$	$(10 \le g_i < 25)$
Random	23.6%	46.3%	30.1%
Random without history	16.6%	46.1%	37.2%
Unidirectional	12.8%	53.2%	34.0%
Bidirectional	25.8%	33.0%	41.2%

proves the voluntary contribution to public goods. Considering only the last rounds of each public good sequence even strengthens this finding: while free-riding noticeably outweighs cooperative behavior in the random rematching and the random rematching without history treatments (47.2% to 30.6% and 41.7% to 30.6%, respectively) as well as in the bidirectional partner selection treatment (43.5% to 25.4%), in the unidirectional selection treatment cooperation is the modal behavior (43.5%) followed by free-riding (25.0%).

RESULT 9 In the unidirectional treatment, full cooperation is the modal behavior overall, and particularly in the final periods of the sequences and thus clearly dominates free-riding.

Monetary effort and partner selection by behavioral types

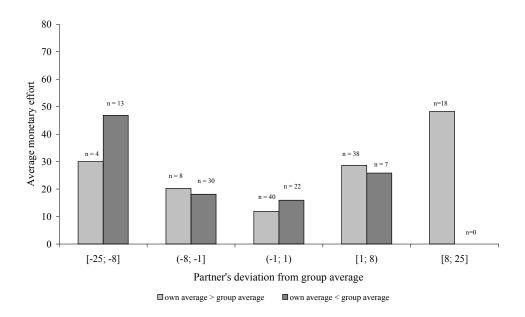
The distinction of behavioral types according to contributions advises to take an additional look at the activities of these types during partner selection. Very cooperative subjects may display a different strategy of spending money for partner selection than free-riders. Therefore, we examine the monetary effort for partner selection in both treatments conditional on contribution patterns.

Deviating from the strict classification of individual types employed above, one can apply a more flexible scheme of behavior with respect to average group behavior and partner's behavior in the previous sequence. Figures 5 and 6 display the average monetary effort exhibited by individual types depending on the deviation of own contributions in the previous sequence from the group average¹⁴ (below or above) and the absolute deviation from the group average by the partner in the unidirectional and the bidirectional treatment, respectively.¹⁵

¹⁴ Group average is calculated as the average of contributions in the previous sequence by all other five group members

¹⁵ In the following, individuals who contribute more than the group average are alternatively referred to as high contributors, whereas subjects who contribute less than the group average are referred to as low contributors.

Figure 5: Average bids in the unidirectional partner selection treatment subject to own and partner's deviation from average group contribution in the past sequence

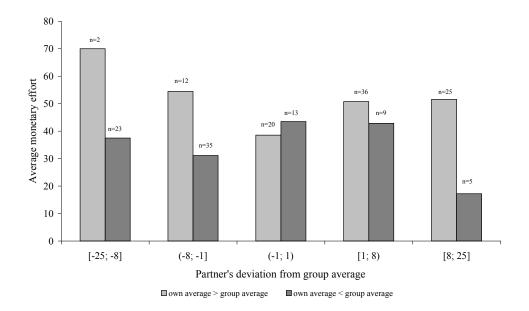


The highest bids in the unidirectional treatment are submitted by individuals who are contributing more than the group average and interact also with high cooperative partners as well as by individuals who are less cooperative than the average and additionally have low cooperative partners. Remarkably, high contributors who are stuck with a low cooperative partner are less willing to spend money on partner selection than low contributors in the same situation.

In the bidirectional treatment, individuals contributing above average tend to spend mostly more money on partner selection than those contributing below average. This relation is especially pronounced for very low as well as very high cooperative partners. The highest monetary effort is, on average, exhibited by subjects who are more cooperative than the average but are paired with low cooperative partner. High contributors seem to be more concerned about selecting a partner than low contributors.

To gain a deeper insight in the two different procedures of partner selection, it is worthwhile to look at the constitution of pairs in the unidirectional and the bidirectional treatment. Relying on the previous categorization of individual behavior, Table 5 displays the classification of pairs according to the deviations of own

Figure 6: Average amounts assigned in the bidirectional partner selection treatment subject to own and partner's deviation from average group contribution in the past sequence



and partner's contributions from the group average in the previous sequence for the unidirectional and the bidirectional treatment, respectively.

In the unidirectional selection treatment the modal pair consists of one partner contributing below and one contributing above average in the previous sequence. This is not surprising, since individuals that contribute less than the group average are most likely to be winners in an auction (40%, or 22 times out of 55 auctions)

Table 5: Frequencies of pair classifications aggregated over all five partner selection mechanisms in the unidirectional and the bidirectional treatment

Deviation f	rom the group average	Unid	lirectional	Bidi	rectional
Partner 1	Partner 2	treatment		treatment	
above	above	15	16.7%	26	28.9%
above	equal	6	6.7%	5	5.6%
above	below	38	42.2%	25	27.8%
equal	equal	12	13.3%	2	2.2%
equal	below	9	10.0%	12	13.3%
below	below	10	11.1%	20	22.2%
	Total sum	90	100%	90	100%

Note: deviations from the past group average correspond to the following intervals: above [1,25], below [-1,-25] and equal (-1,1).

and tend to choose high contributors. Subjects who contribute more than the group average win an auction in 30.9% of the cases, about as often as subjects whose contributions lie around the average (29.1%). In the bidirectional treatment, however, the most frequent pairings consist of two high contributors or a low and high contributor. In contrast to the unidirectional treatment, the monetary effort exhibited by high contributors mostly exceeds that of low contributors (see Figure 6); therefore high contributors more likely end up together in the bidirectional treatment than in the unidirectional treatment.

In summary, behavior of high and low contributors differs considerably among mechanisms. In the unidirectional treatment, high contributors bid low in contrast to low contributors, whereas in the bidirectional mechanisms, high contributors are willing to spend more money on shaping the future partnership than low contributors. Recalling the finding of Ehrhart and Keser (1999) that cooperators try to escape free-riders, while in turn, free-riders chase them, we find similar results in our experiment, even though differences among partner selection mechanisms are prominent: in the unidirectional treatment, high contributors are more passive while low contributors try to chase them, whereas in the bidirectional treatment, high cooperative subjects are more active in avoiding low cooperative ones than the latter are in chasing them.

RESULT 10 Partner selection differs across behavioral types as well as across treatments: In the unidirectional treatment, low contributors are more engaged in partner selection than high contributors, whereas in the bidirectional treatment, high contributors are more engaged in partner selection than low contributors.

To confirm this impression statistically, we contrast the fraction of behavioral types who do not engage in active partner selection in both experimental treatments. Table 6 displays absolute and relative frequencies of subjects in the three behavioral categories (past contributions below, above or equal to the group average) who do not submit a positive first bid¹⁶ (in the unidirectional treatment) or do not assign a positive amount to any other group member (in the bidirectional treatment). At first glance, subjects in the in the unidirectional treatment are generally less active (67 zero bids out of 180) than subjects in the bidirectional treatment (45 assignments of zero out of 180).

¹⁶ In the unidirectional treatment, only the first bids are considered in order to have a direct comparison to the bidirectional treatment, where the willingness to choose a partner is only elicited once during a mechanism.

Table 6: Proportion of subjects indifferent to random matching in the unidirectional and bidirectional partner selection treatment subject to own deviation from average group contribution in the past sequence

Deviation from group average							
above below equal							
		r	l	r	I	quai	total arms
	n	1	n	1	n	1	total sum
unidirectional	29	43.3%	25	37.3%	13	19.4%	67
bidirectional	10	22.2%	28	62.2%	7	15.6%	45

Note: deviations from the past group average correspond to the following intervals: above [1, 25], below [-1, -25] and equal (-1, 1).

A chi-square test for homogeneity reveals that the distribution of subjects who are not investing in partner selection among behavioral categories differs between the two partner selection treatments ($\chi^2_{df=2} = 7.20, p < .05$). Apparently, in the unidirectional treatment high contributors rather abstain from bidding than low contributors (43.28% vs. 37.32%), whereas in the bidirectional treatment the pattern is reversed: less high contributors than low contributors are passive in partner selection (22.2% vs. 62.22%). This evidence indicates that in the unidirectional treatment, low contributors are more occupied by "chasing" high contributors, than the latter are by fleeing away from them and looking for equal types. In the bidirectional treatment, however, low contributors are more passive in assigning amounts than high contributors, suggesting that high contributors are more engaged in affecting the partner rematching, and thus potentially "fleeing away" from low contributors.

5 Discussion

In his seminal paper Tiebout (1956) suggests "voting with one's feed" to overcome the impracticality of a market solution to the provision of public goods. More precisely, individuals should be free to move to the communities that best satisfy their preferences for collective goods. Similarly, recent literature on reciprocal behavior suggests that grouping individuals by their cooperative disposition substantially increases overall efficiency in public good provision, since initial high contributors continue their cooperative behavior undisturbed by free-riders who, in turn, also maintain their attitude facing similar co-players. In real life, the common retreat from being exploited is to quit one's membership in an abusive societal environment. The reason why social dilemmas are frequently well resolved in various fields of social interaction might be the possibility to choose whom to collaborate with.

Examples are various: As a scientist, one chooses the co-authors of a paper, people decide on the neighborhood to live in for various reasons, such as safety or social exchange with similar people, and coaches of soccer teams buy future players.

To investigate how the opportunity to choose the interaction partner in a social dilemma affects cooperative behavior, we employ a repeated two-person public good game where players can spend amounts on being paired with their desired partner of a group of six. As illustrated by the previous examples of everyday life, the choice to join a group can but need not necessarily rely on mutual agreement. Thus, the infinite number of possible mechanisms how to endogenously create partnerships can at least be divided in two broad categories of unidirectional selection, meaning one partner chooses the other without her explicit agreement, or bidirectional selection, where individuals need to have some degree of mutual appreciation to collaborate. In our study, we compare unidirectional and bidirectional partner selection in a public good game to control treatments with random partner rematching and elicit subjects' monetary effort for being able to choose their partners.

We find that unidirectional partner selection considerably fosters cooperation and attenuates the usual decline of cooperation over time. For bidirectional partner selection, we cannot confirm higher average cooperation compared to randomly matched pairs, yet the usual decline of contributions over time is as well alleviated. Investigating the presumably aggrandizing effect of publishing contribution histories of individuals on cooperation rates, we can conclude that this reputation effect among group members does not play a major role.

Individuals are, on average, willing to spend significant amounts to avoid random partner matching, whereby the average monetary effort is higher in the bidirectional than in the unidirectional treatment. Surprisingly, the evaluation of choosing a partner is not decreasing over time, even though cooperation is substantially high in the unidirectional selection treatment and at least stable on a lower level in the bidirectional selection treatment. Both mechanisms differ in how heterogeneous types of contributors behave during partner selection. In the unidirectional treatment high contributors engage little in bidding, while low contributors pursue active partner selection by submitting higher bids. Conversely, in the bidirectional partner selection treatment high contributors are assigning higher amounts to affect partner rematching than low contributors. Therefore, it is important to note that both the efficacy of partner selection and the specific reaction of individuals with distinct cooperative dispositions are sensitive to the matching method.

In general, the opportunity to choose interaction partners seems to be one solution to the problem of the efficient private provision of collective goods, as it is a natural way to punish free-riders by turning one's back on them. Even when costs of choosing partners are endogenous, constituting a realistic aspect in our view, individuals are willing to give up substantial parts of their income to determine their future partnership.

Still, it has to be clarified why the two mechanisms of partner selection trigger diverse results in terms of contributions, efficiency and the monetary effort for partner selection by different behavioral types. The most obvious reason why bidirectional partner selection performs worse than unidirectional is, that the former gives raise to an additional coordination problem within the social dilemma situation while in the unidirectional treatment, partner selection is straightforward and easy to implement. Additionally, being selected by someone – even though not necessarily on the grounds of mutual appreciation – might enhance group identity (see Tajfel and Turner 1979, for the theoretical concept) and thus reinforces commitment to the partnership.

Our results resemble the superiority of Hauk and Nagel (2001)'s unilateral partner choice for cooperation in prisoner's dilemma games. However, their mechanisms imply the choice between exiting and earning a sure payoff, or entering the game (on unilateral or mutual agreement) and hoping for a cooperative partner, whereas in our setting subjects cannot exit the game but only strive for being matched with a cooperative partner. However, the conclusion of both studies could be that the natural intuition about mutual agreement in forming teams being superior to unidirectional selection is failing. Mutual agreement may give raise to coordination problems that are not existent when one partner is eligible for initiation of the relationship. Even though individuals may be reluctant if selected by a non-desired partner, resentments can be overcome by the entitlement of being chosen.

References

- Andreoni, J.: 1988, Why free-ride: Strategies and learning in public goods experiments, *Journal of Public Economics* **37**, 291–304.
- Andreoni, J. and Croson, R.: forthcoming, Partners versus strangers: The effect of random rematching in public goods experiments, in V. Smith and C. Plott (eds), Handbook of Experimental Economics Results, Elsevier, New York et al.
- Croson, R.: 1996, Partners and strangers revisited, *Economics Letters* **53**, 25–32.
- Ehrhart, K. and Keser, C.: 1999, Mobility and cooperation: On the run, CIRANO Working paper 99s-24.
- Fehr, E. and Gächter, S.: 2000, Fairness, and retaliation: The economics of reciprocity., *Journal of Economic Perspectives* **14**, 159–81.
- Fischbacher, U.: 1999, z-Tree: Zurich toolbox for readymade economic experiments: Experimenter's manual, *Working Paper* 21. Institute for Empirical Research in Economics at the University of Zurich.
- Glomm, G. and Lagunoff, R.: 1998, A Tiebout theory of public vs. private provision of collective goods, *Journal of Public Economics* **68**, 91–112.
- Gunnthorsdottir, A., Houser, D., McCabe, K. and Ameden, H.: 2001, Disposition, history and contributions in public goods experiments, *Working Paper 99-02*. University of Arizona.
- Hauk, E. and Nagel, R.: 2001, Choice of partners in multiple two-person prisoner's dilemma games: An experimental study, *Journal of Conflict Resolution* **45**, 770–93.
- Hayashi, N. and Yamagishi, T.: 1998, Selective play: Choosing partners in an uncertain world, *Personality and Social Psychology Review* 2, 276–289.
- Isaac, M. R. and Walker, J.: 1988, Group size effects in public goods provision: The voluntary contributions mechanism, *The Quarterly Journal of Economics* **103**, 179–199.
- Ledyard, J. O.: 1995, Public goods: A survey of experimental research, in J. H. Kagel and A. E. Roth (eds), *Handbook of Experimental Economics*, Princeton University Press, Princeton, New Jersey.

- Musgrave, R. A.: 1939, The voluntary exchange theory of public economy, *The Quarterly Journal of Economics* **70**, 213–217.
- Page, T., Putterman, L. and Unel, B.: 2002, Voluntary association in public goods experiments: Reciprocity, mimicry, and efficiency, *Working Paper 2002-19*. Department of Economics, Brown University, Providence.
- Samuelson, P. A.: 1954, The pure theory of public expenditures, *Review of Economics and Statistics* **36**, 387–389.
- Sell, J. and Wilson, R.: 1991, Levels of information and contributions to public goods, *Social Forces* **70**, 107–124.
- Siegel, S. and Castellan, N. J.: 2000, Nonparametric Statistics for the Behavioral Sciences, 2nd edn, McGraw-Hill, New York et al.
- Tajfel, H. and Turner, J. C.: 1979, An integrative theory of intergroup conflict, in W. G. Austin and S. Worchel (eds), The Social Psychology of Intergroup Relations, Brooks/Cole, Monterey, Canada.
- Tiebout, C. M.: 1956, A pure theory of local expenditures, *Journal of Political Economy* **64**, 416–424.
- Weimann, J.: 1994, Individual behavior in a free riding experiment, *Journal of Public Economics* **54**, 185–200.

Appendix A: Instructions and Control Questionnaire

A.1. General instructions for the public good game in all treatments

Welcome to the experiment

You are now taking part in an economic experiment on individual decision making. If you read these instructions carefully, you can, depending on your decisions, earn a considerable amount of money. Therefore, it is very important that you read these instructions carefully. The instructions handed to you serve your private information only. It is prohibited to communicate with other participants during the experiment. In case you have questions, please raise your arm and one of the experimenters will come to your cabin and answer your question. If you violate these rules we will have to exclude you from the experiment and all payments.

All amounts are displayed in ECU (Experimental Currency Unit). The exchange rate is **100 ECU = 1 EURO.** At the end of the experiment you will privately receive your total payoff in Euros.

At the beginning of the experiment participants are randomly divided into groups of 6. Throughout the whole experiment this group composition remains the same. The experiment is divided into 6 phases, whereby one phase lasts for 5 rounds. In total there are 30 rounds.

At the beginning of the first phase pairs of subjects are randomly formed within the groups of 6. Thus, each participant is randomly assigned one of the other group members, to whom we will subsequently refer as co-player. These pairings remain constant throughout the first phase, i.e. 5 rounds. Your decisions and the decisions of your co-player will determine your payoff in each round.

After each phase you will get a new participant of your group as co-player. It is still possible that you interact with the same participant more than once. The detailed instructions for the formation of new pairs after phase one are provided below.

Each group member receives an identification code (A to F), which remains the same throughout the whole experiment. Your actual identity will never be revealed during the experiment; that means no participant ever learns the actual identity of his/her group members. At the beginning of each phase your identification code as well as the identification code of

your co-player is displayed on screen. This means you will know with whom you are paired in each phase.

Each round of the experiment consists of two stages. In the first stage you have to decide how to distribute your endowment between a private account and a common project with your respective co-player. In the second stage you receive feedback on your payoff.

Detailed description of the single rounds

First Stage

At the beginning of every round each participant receives 25 ECU as endowment. Your task is to decide how to use your endowment. You have to decide how much you want to transfer to a private account (alternative A) and how much you want to contribute to a common project with your co-player. Your payoff in each round is the sum of the payoff from your private account and the payoff from the project.

Your payoff from your private account (alternative A):

For each ECU that you transfer to your private account you obtain one ECU payoff. That means, if you transfer x ECU to your private account, you receive exactly x ECU payoff from your private account. Noone else benefits from your private account. You specify the amount transferred to your private account by stating your contribution to the project:

private account = 25 – contribution to the project

Your payoff from the project (alternative B):

The payoff you receive of the projects is calculated as follows: You obtain the sum of your and your co-player's contribution that is multiplied by 0.8. This means:

Your payoff from the project = $0.8 \times (your contribution + your co-player's contribution)$.

For your co-player the income from the project is calculated just in the same way, i.e. your co-player receives exactly the same payoff from the project as you.

Total payoff in one round:

(25 - contribution to the project) + 0.8 x (sum of contributions to the project) (payoff from alternative A) + (payoff from alternative B)

For each ECU, that you transfer to your private account you receive a payoff of one ECU. Supposing you contributed this ECU to the project instead, then the sum of contributions to the project would rise by one ECU. Your payoff from the project would rise by $0.8 \times 1 = 0.8$ ECU. However, your co-player's payoff from the project would also rise by 0.8×1.6 ECU, so that the total payoff from the project for you and your co-player would rise by 1.6×1.6 ECU. Your contribution to the project therefore also raises the payoff of your co-player, as well as your co-player's contribution raises your payoff. For each ECU that your co-player contributes to the project you earn $0.8 \times 1 = 0.8$ ECU.

Below you see the screen on which you have to make your decision in each round.

	Verbleibende Zeit [sec]: 7	
Dies ist Runde Nr.:	1	
in Phase Nr.:	4	
Ihnen steht der folgende Bet	rag zur Verfügung,	
den Sie beliebig behalten (Alternative A) oder zum Projekt beitragen können (Alternative B):		
	20.0	
Bitte legen Sie Ihren Beitrag zum P	rojekt feet (Alternative B):	
Sille logeri die inter Berlag Zann	rejonates a Vinermanive By.	
	ок	

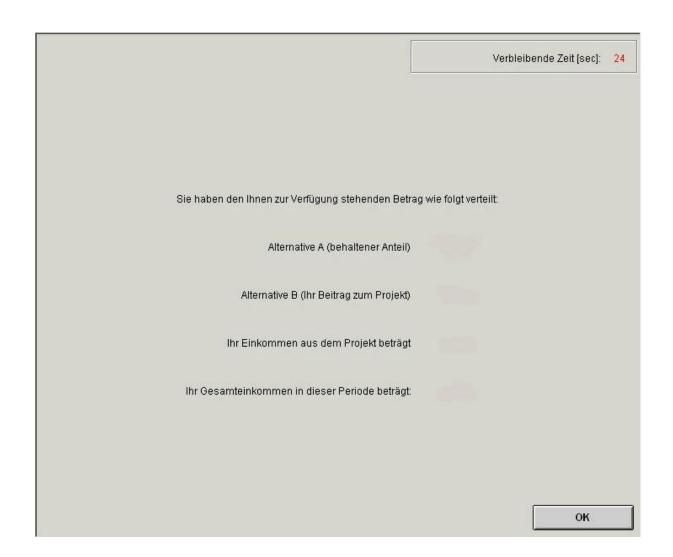
In the middle of the screen you see the current phase and round and your endowment.

Your endowment is 25 ECU in each round. You decide how to distribute these 25 ECU between alternative A (private account) and alternative B (project) by stating the amount you want to contribute to the common project. (alternative B). For that, you have to type in a

number between 0 and 25 in the box in the middle of the screen. By doing so you simultaneously decide how many ECU you transfer to the private account (alternative A; i.e. 25 – contribution to the project). After you typed in the amount, you have to click OK to confirm. You cannot revise your decision once you have confirmed it.

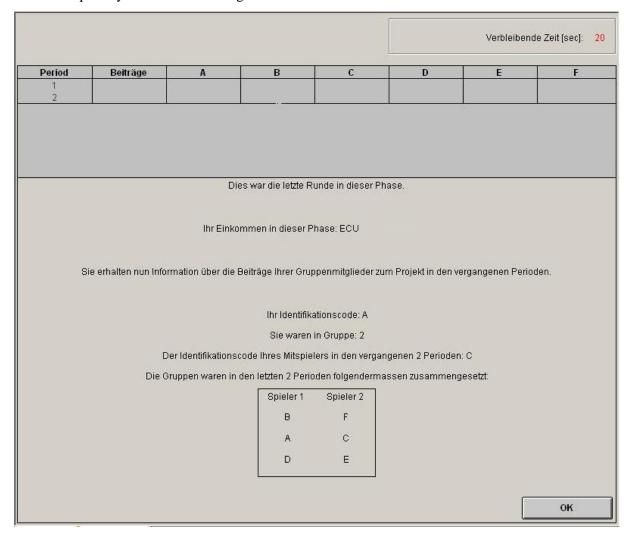
Second Stage

In the second stage feedback on your payoff and its single components in the respective round is provided. You see on screen how you have distributed your endowment on alternative A and B, your payoff from the project and your total payoff in this round. You do not have to make a decision in this stage.



Detailed description of the pairing process after each phase

After each phase you see the following information screen:



You see a table where the contributions of all group members in the previous rounds are listed. Additionally, you obtain information on the pairings of group members in the previous phase. In the example above, group member A was paired with C, B with D and E with F. Furthermore, you obtain information on your total payoff in the previous phase and once again your and your co-player's identification code.

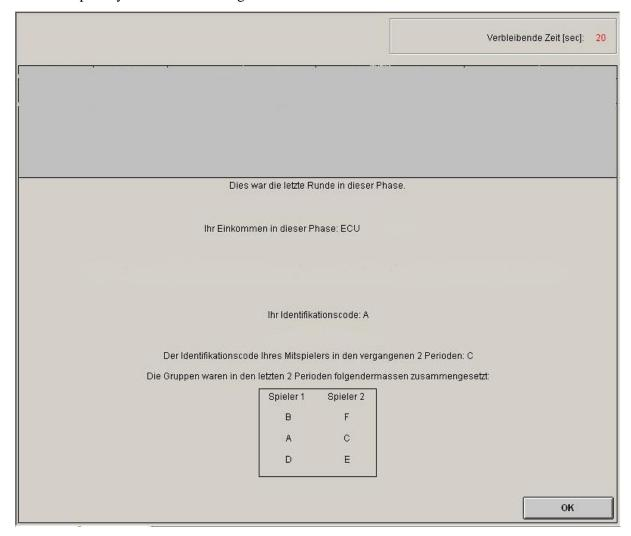
After you have confirmed this screen (in any case after 90 seconds) the next phase starts. At the beginning of the current phase pairs of group members are again randomly formed. You will learn again your identification code (which remains the same) and the identification code of your co-player on screen.

This process of forming new pairs will be conducted at the beginning of each new phase.

A.3. Instructions for the rematching of pairs in baseline 2

Detailed description of the pairing process after each phas)

After each phase you see the following information screen:



You see a table which contains information on the pairings of group members in the previous phase. In the example above, group member A was paired with B, C with D and E with F. Furthermore, you obtain information on your total payoff in the previous phase and once again your and your co-player's identification code.

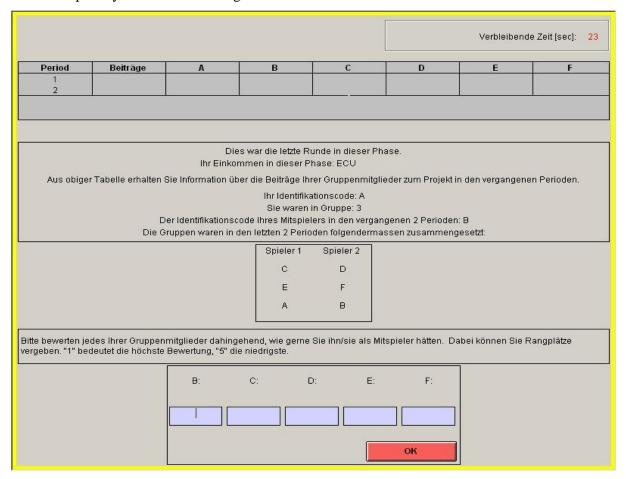
After you have confirmed this screen (in any case after 90 seconds) the next phase starts. At the beginning of the current phase pairs of group members are again randomly formed. You will learn again your identification code (which remains the same) and the identification code of your co-player on screen.

This process of forming new pairs will be conducted at the beginning of each new phase.

A.4. Instructions for the rematching of pairs in the unilateral treatment

Detailed description of the pairing process after each phase

After each phase you see the following information screen:



You see a table where the contributions of all group members in the previous rounds are listed. Additionally, you obtain information on the pairings of group members in the previous phase. In the example above, group member A was paired with F, B with C and D with E. Furthermore, you obtain information on your total payoff in the previous phase and once again your and your co-player's identification code.

At the bottom of the screen you see 5 boxes in order to evaluate the 5 other group members. The evaluation should be done in a ranking from one to 5. You have to rate your other group members in the light of your desire to get them as a co-player for the next phase. The group member, with whom you would like to be paired most preferably, should be assigned rank 1, and the group member, with whom you would like to be paired least preferably should be assigned rank 5. For assigning rank one please type in 1 in the box below the identification

code of the respective group member, for assigning rank two type in 2, for assigning rank three type in 3, for assigning rank four type in 4, and for assigning rank five type in 5.

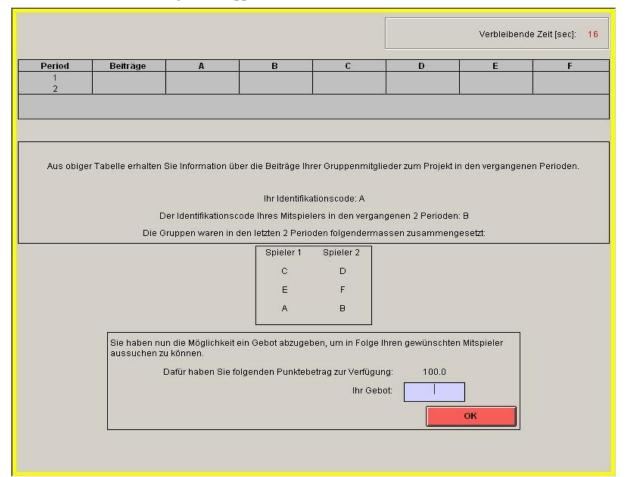
Afterwards you have the opportunity to bid for having the right to choose a co-player, which entitles you to choose the group member that will be your co-player for the next phase.

Auctioning the right to choose a co-player

Each group member receives and auction endowment of 100 ECU, which he/she can either keep or use for the auction. In this auction all six group members have the opportunity to purchase the right to choose a co-player, which enables the winner of this right to choose the co-player for the next phase among the emaining group members. In total, two group members can win this right that means there will be two auctions. The winner of an auction receives the right to choose the co-player, has to pay the second-highest price submitted and is entitled to choose the preferred co-player. All group members submit their bid at the same time and therefore do not learn about the bids of the others.

First auction

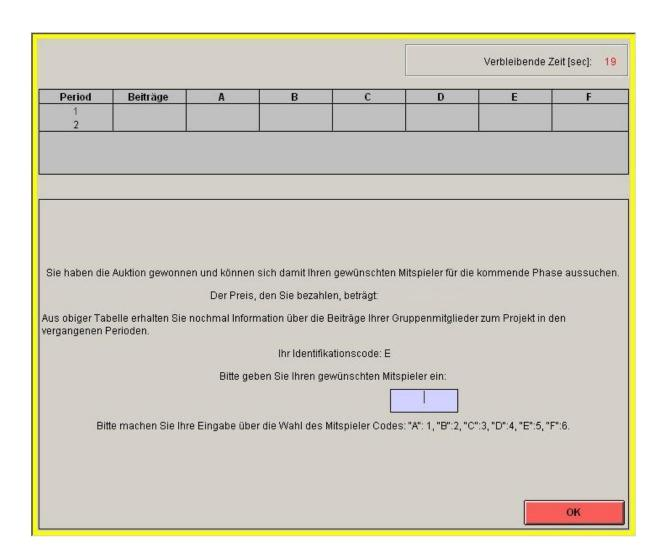
For the auction the following screen appears:



In the upper half of the screen the same information as on the previous screen is displayed. Additionally, there is a box on the lower right hand to type in your bid. In this box you have to type in a bid from 0 to 100. If you do not want to participate in the auction, please type in 0. After everyone has submitted a bid, the winner is found.

You are the winner of the first auction if you submitted the highest bid in your group. This entitles you to choose one among the remaining 5 group members as your co-player for the next phase and you have to pay the second highest bid submitted. This amount will be deducted from your auction endowment, the rest will be added to your payoffs at the end of the experiment.

In order to choose a co-player the following screen appears only for the winner of the first auction:



The contributions of all group members in the previous rounds are again listed. Below the winner sees how much (s)he has to pay for the right to choose a co-player and (s)he can type in the respective number of the co-player (s)he chooses.

Example:

Suppose the following bids are ranked left to right from highest to lowest, i.e. player B submitted the highest bid, C the second highest and so on. In this case B is the winner of the first auction. Player B can therefore choose his/her preferred co-player and pays a price amounting to the bid player C submitted (second highest bid).

B: ECU C: ECU D: ECU E: ECU F: ECU

Please note:

- a) If more than one group member submitted the highest bid, the winner of the first auction is determined randomly out of these subjects.
- b) If all 6 group members submit the same bid, all three pairs will be formed randomly.

In both cases you will be informed on the screen.

Second Auction

You only participate in the second auction if you

- a) are not the winner of the first auction
- b) have not been chosen as a co-player by the winner of the first auction

Again, a screen will appear containing a box to submit your bid in the second auction as well as the identification codes of the group members who still participate in this second auction and who can still be chosen. At the bottom of the screen you can again submit a bid from 0 to 100 to the box. If you do not want to participate in the second auction, please type in 0.

Your are the winner of the second auction if you have submitted the highest bid of the four remaining group members. This entitles you to choose one among the three other group members as your co-player for the next phase and you have to pay the second highest bid submitted. This amount will be deducted from your auction endowment, the rest will be added to your payoffs at the end of the experiment.

In order to choose a co-player a screen will appear on which the winner of the second auction sees the group members who are still available and can type in the number of the respective group member (s)he chooses.

Please note again:

- a) If more than one group member submitted the highest bid, the winner of the second auction is determined randomly out of these subjects.
- b) If all 4 group members submit the same bid, the remaining two pairs will be formed randomly.

In both cases you will be informed on the screen.

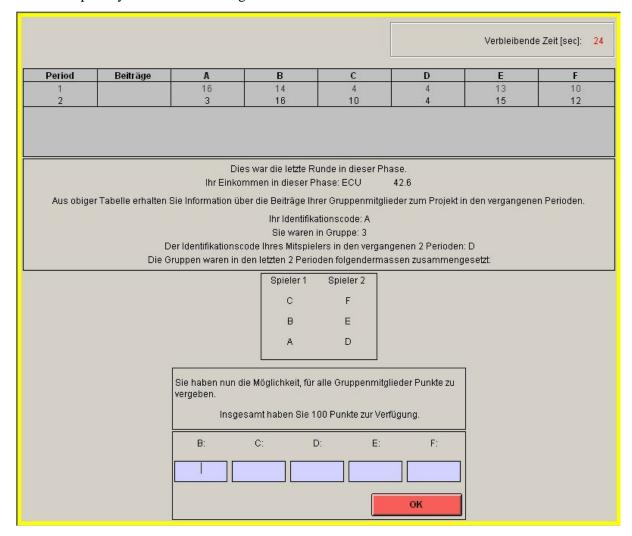
If you are neither winner of the first nor winner of the second auction and you have not been chosen as co-player by any of the two winners you will automatically form a pair for the next phase with the other remaining group member.

If you are not a winner in any of the two auctions your total auction endowment will be added to your payoffs at the end of the experiment.

Thank you for your participation and good luck!

Detailed description of the pairing process after each phase

After each phase you see the following information screen:



You see a table where the contributions of all group members in the previous rounds are listed. Additionally, you obtain information on the pairings of group members in the previous phase. In the example above, group member A was paired with C, B with E and D with F. Furthermore, you obtain information on your total payoff in the previous phase and once again your and your co-player's identification code.

Detailed description of the co-player selection:

Each group member obtains an endowment of 100 ECU, which (s)he can either keep or use for the co-player selection in order to be paired with a desired group member in the next phase. You can assign all or parts this endowment to one or several group members. On the screen

you see five input boxes associated with the identification codes of your group members. Please note, that you have to fill in all five boxes, that means if you do not want to assign a positive amount to the respective group member, please type in 0. The amounts that you fill in will not be transferred to this person, but just deducted from your payoff. This means that the endowment not assigned (100-amounts assigned) will be added to your payoffs at the end of the experiment.

After all players have assigned amounts (0 or positive) to all other group members, the computer will calculate the sum of mutual assignments for each possible pair. For example: the sum of mutuals assignments of A and B consists of the amount that player A assigned to B and the amount that player B assigned to A. In analogy, the calculations for all possible pairs A-C, A-D, ..., B-C, B-D and so on are done. Subsequently, the sums of mutual ECU assignments for every possible combination of pairs is calculated.

In total, there are 15 different combinations of pairs, which can occur within the group as you see in the table below. A-B, C-D, E-F, for instance, means that A is paired with B, C is paired with D and E is paired with F.

```
1: A-B, C-D, E-F 4: A-C, B-D, E-F 7: A-D, B-C, E-F 10: A-E, B-C, D-F 13: A-F, B-C, D-E 2: A-B, C-E, D-F 5: A-C, B-E, D-F 8: A-D, B-E, C-F 11: A-E, B-D, C-F 14: A-F, B-D, C-E 3: A-B, C-F, D-E 6: A-C, B-F, D-E 9: A-D, B-F, C-E 12: A-E, B-F, C-D 15: A-F, B-E, C-D
```

The computer chooses the combination of pairs, that yields the highest sum of **mutual** ECU assignments. These pairings are implemented in the next phase. The following example will clarify this process.

Example:

In order to illustrate how the computer chooses the pairings that will be implemented, please consider the simplified case of only 4 group members. The calculations are completely analogous for 6 group members.

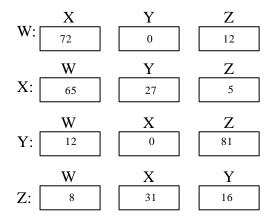
With 4 group members W, X, Y and Z only the following 3 combinations of pairs within the group are possible:

1: W-X, Y-Z

2: W-Y, X-Z

3: W-Z, X-Y

Supposing the 4 players assign amounts to each other in the following way. The boxes correspond to the screen inputs for each player.



The computer calculates the sum of mutual ECU assignments for each pair, and subsequently adds up these sums for each of the three possible combinations of pairs. The combination of pairs that yields the highest total sum of mutual ECU assignments is selected. Those pairs are implemented in the next phase. In the example above the calculations are done in the following way:

1. For the combination W with X and Y with Z:

W assigns to X 72, X assigns to W 65, yielding a sum of 137.

Y assigns to Z 81, Z assigns to Y 16, yielding a sum of 97.

Adding up those two sums, we obtain the sum of mutual ECU assignments for the first possible combination of pairs within the group. This total sum amounts to 137 + 97 = 234.

2. For the combination W with Y and Y with Z:

W assigns to Y 0, Y assigns to W 12, yielding a sum of 12.

X assigns to Z 5, Z assigns to X 31, yielding a sum of 36.

Adding up those two sums, we obtain the sum of mutual ECU assignments for the second possible combination of pairs within the group. This total sum amounts to 12 + 36 = 48.

3. For the combination W with Z and X with Y:

W assigns to Z 12, Z assigns to W 8, yielding a sum of 20.

X assigns to Y 27, Y assigns to X 0, yielding a sum of 27.

Adding up those two sums, we obtain the sum of mutual ECU assignments for the third possible combination of pairs within the group. This total sum amounts to 20 + 27 = 47.

The computer selects the combination that yields the highest total sum. In the example above it chooses combination 1: W with X and Y with Z, because with this combination the total sum of mutual ECU assignents is 234 and thus higher than the total sum of any other combination of pairs. This combination is implemented in the next phase, meaning that the pairs are formed according to this combination.

Considering the example above one can derive some general statements:

It is possible to assign a positive amount to more than one group member. As you can see in the example, player W has assigned player X and player Z a positive amount. This provides the possibility to state a preference for several group members, whereby a higher amount for one player means that (s)he is preferred to the other.

The higher the amount you assign to a specific group member, the higher the chances of being paired with that group member in the next phase. That means, if two group members want to be paired in the next phase, both should assign a positive amount to each other. You see in the example, that W and X have assigned high amounts to each other leading to their pairing for the next phase.

Coming back to the general case of 6 group members, please note the following additional rules:

- a) If two or more of the 15 possible combinations yield equal total sums, one of thise combinations is determined randomly and the respective pairs are implemented in the next phase.
- b) If no one assigns a positive amount to any other group member, the pairs are determined randomly.

c) If each group member assigns the same amount to every single other group member, the pairs are determined randomly. This case implies that the total sums of all possible combinations are equal.

After the pairs are selected by the computer, every group member learns the identification code of his new co-player for the next phase.

Thank you for your participation and good luck!

Control Questions

The control questions serve for your better understanding only. The experimenters will come to your place and check for the right answers. In case you provide wrong answers, you are asked to revise them. The experiment continues as soon as everyone has filled in the right answers. However, your answers in this questionnaire will not influence for final payoff in any way.

1.	You and your co-player have got an endowment of 25 ECU. No one contributes to the
	common project, that means you and your co-player both tranfer the whole
	endowment of 25 ECU to the private account.
	What is your payoff in this round?
	What is the payoff of your co-player in this round?
2.	You and your co-player have got an endowment of 25 ECU. You and your co-player
	both contribute the whole endowment of 25 ECU to the project.
	What is your payoff in this round?
	What is the payoff of your co-player in this round?
3.	You and your co-player have got an endowment of 25 ECU. Your co-player contributes 10 ECU to the project.
	What is your payoff in this round, if you contribute 10 ECU to the project?
	What is your payoff in this round, if you contribute 0 ECU to the project?

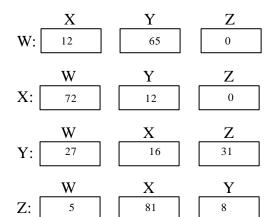
A.7. Additional control questionnaire for the unilateral treatment

4.	Your identification code is A, and in the first auction you submit a bid of 45 ECU. The					
	remaining bids are as follows:					
	B: 37 C: 30 D: 61 E: 37 F: 31					
	Who wins the first auction, how much does the winner have to pay (auction price) and					
	what added to the winner's payoff at the end of the experiment (rest)? Assume that the					
	group member chosen be the first winner is F, who participates in the second auction?					
	winner's identification code: auction price:					
	rest:					
	identification codes of participants in the second auction:					

A.7. Additional control questionnaire for the mutual agreement treatment

4. Please consider the simplified case of only 4 group members.

Assume that the 4 players W, X, Y and Z assign amounts to each other in the following way:



With 4 group members W, X, Y and Z only the following 3 combinations of pairs within the group are possible:

1: W with X, Y with Z

2: W with Y, X with Z

3: W with Z, X with Y

Which pairs are going to be implemented in the next phase? Please calculate step-by-step the sums of mutual ECU assignments for each of the 3 combinations in the following way. Please copy the amounts of the boxes above and calculate the sum of mutual ECU assignments in each row (*). Then, add up both sums to the total sum of mutual ECU assignments of this combination (#).

combination 1:			
W assigns to X,	X assigns to W,	sum:	(*)
Y assigns to Z,	Z assigns to Y,	sum:	(*)
	total sum:	(#)	
combination 2:			
W assigns to Y,	Y assigns to W,	sum:	(*)
X assigns to Z,	Z assigns to X,	sum:	(*)
	total sum:	(#)	

combination 3:					
W assigns to Z,	Z assigns to W,	sum:(*)			
X assigns to Y,	Y assigns to X,	sum:(*)			
	total sum:	(#)			
Combination is chosen by the computer. Thus, the following pairs are implemented:					
with, with					

Authors: Giorgio Coricelli, Dietmar Fehr, Gerlinde Fellner

Title: Partner Selection in Public Goods Experiments

Reihe Ökonomie / Economics Series 151

Editor: Robert M. Kunst (Econometrics)

Associate Editors: Walter Fisher (Macroeconomics), Klaus Ritzberger (Microeconomics)

ISSN: 1605-7996

© 2004 by the Department of Economics and Finance, Institute for Advanced Studies (IHS), Stumpergasse 56, A-1060 Vienna • 🕿 +43 1 59991-0 • Fax +43 1 59991-555 • http://www.ihs.ac.at

ISSN: 1605-7996